DATA SHEET



6NHTA-F16

*NOW STOCKED IN CD4MCu

AVAILABLE MOUNTING CONFIGURATIONS

6NHTA-F FRAME MOUNT 6NHTA-RP-F REDI-PRIME FRAME MOUNT 6NHTA-EM ENGINE MOUNT 6NHTA-RP-EM REDI-PRIME ENGINE MOUNT 6NHTA-VC VERTICAL COUPLED 6NHTA-VF VERTICAL FRAME MOUNT

OPERATING LEVELS		
MIN FLOW	400 GPM	90.8 m³/h
MAX FLOW	2800 GPM	635.95 m³/h
DISCHARGE SIZE	6"	152.4 mm
SUCTION SIZE	6"	152.4 mm
SOLIDS HANDLING	3"	76.2 mm
MAX SPEED	2000 RPM	2000 RPM
SHUT-OFF HEAD	295'	71.63 m
BEP HEAD	170'	52 m
BEP FLOW	2500 GPM	567 m³/h
BEP PERCENT	83%	83%



A typical picture of the pump is shown. Please contact Kamal Blower Pump Company for further details. All information is approximate and for general guidance only.

PARTS	STANDARD MATERIAL (ALL IRON)	CD4MCU
WEAR RING	CAST IRON	CD4MCU
IMPELLER	CAST IRON	CD4MCU
VOLUTE	CAST IRON	CD4MCU
SHAFT	STRESSPROOF STEEL	17-4PH
SHAFT SLEEVE	416 STAINLESS STEEL	CD4MCU
BACKPLATE	CAST IRON	CD4MCU
MECHANICAL SEAL	TUNGSTEN CARBIDE VS. SILICON CARBIDE	TUNGSTEN CARBIDE VS. SILICON CARBIDE
BEARING FRAME	CAST IRON	CAST IRON

The 6NHTA pump is designed with Kamal Blower's renowned quality and durability. It features a 6" discharge, 6" suction, and enclosed impeller. Available in All Iron or CD4MCu materials. Kamal Blower's patented Cycloseal[®] design is standard, with a Type 1 or 2 single mechanical seal with Buna-N elastomers, stainless steel hardware and tungsten carbide vs. silicon carbide seal faces for abrasion resistance.

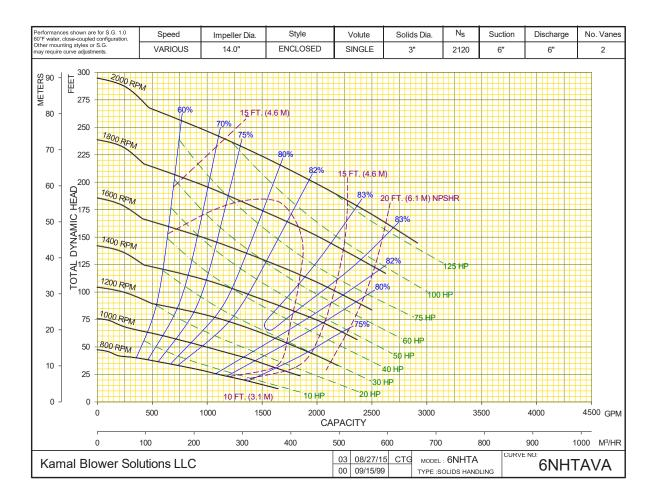
- · Cycloseal is Standard
- Heavy Duty Bearing Frame
- Robust Construction
- Two year warranty

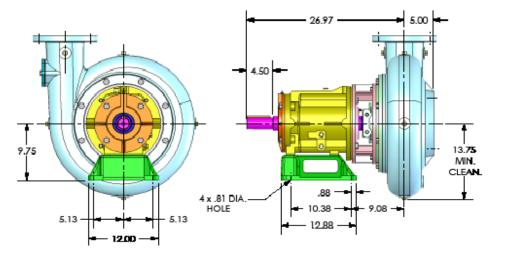
 High efficiency • Can be fitted with cutters without external dimension change

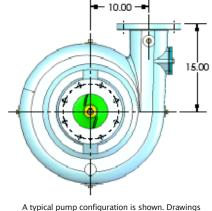












of other configurations available upon request.

DS104-1509-GE

......